POLY: A new polynomial data structure for Maple *

Michael Monagan and Roman Pearce
mmonagan@cecm.sfu.ca and rpearcea@cecm.sfu.ca
Department of Mathematics, Simon Fraser University
Burnaby B.C. V5A 1S6, Canada

Abstract

We demonstrate how a new data structure for sparse distributed polynomials in the Maple kernel significantly accelerates several key Maple library routines. The POLY data structure and its associated kernel operations (degree, coeff, subs, has, diff, eval, ...) are programmed for high scalability with very low overhead. This enables polynomial to have tens of millions of terms, increases parallel speedup in existing routines and dramatically improves the performance of high level Maple library routines.

1 Introduction

Figure 1 below shows the default polynomial data structure in Maple 16 and all previous versions for the polynomial $f = 9xy^3z - 4y^3z^2 - 6xy^2z - 8x^3 - 5$. It is a "sum-of-products" where each term has a separate Maple object, a PROD, to represent the monomial. To compute the degree of f, a coefficient in x, test for a subexpression, or do almost anything else, the Maple kernel must recursively descend through multiple levels of dags. This involves extensive branching and random memory access, both of which are slow, and will prevent Maple from achieving high-performance on modern CPUs.

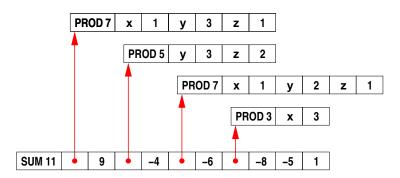


Figure 1: Maple's sum-of-products representation has irregular Maple dags for each term.

Another operation that is very slow is monomial multiplication. Consider multiplying f by xyz^2 . Maple must allocate memory for each new monomial in the product and, in a loop, add exponents of like variables. Next Maple simplifies the monomials. For example, $\boxed{\text{PROD 5} \mid x \mid 1 \mid y \mid 0}$ is "simplified" to the variable x which is a pointer to $\boxed{\text{NAME 3} \mid \text{nil} \mid x}$. Finally, because Maple stores unique copies of objects, a resulting monomial is hashed, and inserted in an internal table. In all, there are many function calls and many loops. We estimate that Maple takes over 200 clock cycles for each monomial multiplication.

^{*}This work was supported by Maplesoft and the Mprime (formerly MITACS) NCE of Canada.

Our paper is organized as follows. In Section 2 we present our new POLY data structure and describe some of the obvious advantages. In Section 3 we describe how we have recoded the Maple kernel operations for the POLY data structure. In Section 4 we consider the impact of the POLY data structure and improved kernel operations on Maple library codes which are written in Maple. We end with a Conclusion.

2 The POLY data Structure

Figure 2 below shows our new data structure for sparse distributed polynomials. The first word is a header word. The second word is a pointer to the variables which are sorted in Maple's canonical ordering for sets. This is followed by the monomials and coefficients where the monomials encode the exponents together with the total degree in a single machine word. E.g. for xy^2z^3 we store the values (6,1,2,3) as $6 \cdot 2^{48} + 2^{32} + 2 \cdot 2^{16} + 3$ on a 64-bit machine. The terms are sorted into graded lex order by comparing the monomials as unsigned integers. This gives a canonical representation for the polynomial. A small integer coefficient $-2^{62} < x < 2^{62}$ is encoded as 2x + 1 so that the right most bit is 1. Large integer coefficients are encoded as a pointer (with right most bit 0) to a GMP integer ([7]).

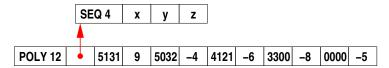


Figure 2: The new packed distributed representation.

Five advantages of the new representation are readily apparent.

- 1. It is much more compact. Polynomials use two words per term instead of 2n + 3 words, where n is the number of variables. For polynomials in 3 variables we save over a factor of 4.
- 2. By explicitly storing the variables and sorting the terms, we can execute many common Maple idioms without looking at all the terms, e.g. degree(f), indets(f) (extract the set of variables in f), has(f, x), and type(f, polynom).
- 3. Other operations such as degree(f, x), diff(f, x), and coeff(f, x, i) (extract the coefficient of x^i in f) now access memory sequentially and will execute faster.
- 4. For large polynomials we avoid creating a lot of small Maple objects (the PRODs) each of which must be simplified by Maple's internal simplifier and then stored in Maple's simpl table, an internal hash table of all Maple objects. They fill the simpl table and slow down Maple's garbage collector.
- 5. Provided no overflow occurs, monomial multiplication is now integer addition, thus one machine instruction. This improves the efficiency of polynomial multiplication and division.

The idea of packing monomials in one or more computer words is not new; the ALTRAN computer algebra system [9] allowed the user to pack monomials in lexicographical order to conserve memory. In [1], Bachmann and Schönemann compared the graded packing with packings for other monomial orderings for Gröbner basis computation. However, as far as we know, none of the current general purpose computer algebra systems pack monomials.

We have integrated the new POLY data structure into the Maple kernel which we hope to have available for Maple 17, the next release of Maple. We describe here when our new Maple uses the new POLY dag representation. An expanded polynomial in n variables with integer coefficients of total degree d with t terms in our new Maple is automatically stored in the POLY dag representation on a 64-bit computer if

(i) t > 1, (ii) d > 1, (iii) $d < 2^b$ where $b = \lfloor 64/(n+1) \rfloor$. Otherwise it is stored in the "sum-of-products" representation. All conversions between representations are automatic and invisible to the Maple user.

Note, for polynomials with total degree d=1, we chose not to store them in as a POLY dag because Maple's sum-of-products representation is better in this case. For example f=2x+3y+4z+5 is represented as SUM 9 2 x 3 y 4 z 5 1. This is compact and monomials are not explicitly represented.

Note, the monomial encoding is determined solely by the number of variables in the polynomial. This means that operations between polynomials in the same variables require no repacking.

The 64-bit word, which is the norm on todays desktop and laptop computers, makes this packing design feasible as we expect many practical problems will fit in 64 bits. For example, if a polynomial has 8 variables then we have to store 9 integers for each monomial which means we have $\lfloor 64/9 \rfloor = 7$ bits each. So the POLY dag can accommodate polynomials in 8 variables of total degree up to 127.

We chose the graded lex ordering rather than pure lexicographical ordering for several reasons. Firstly, a graded ordering is the more natural ordering for output. Secondy, unlike pure lexicographical order, in a graded ordering, the division algorithm cannot cause overflow of the exponents from one bit field to another. Thirdly, when multiplying $a \times b$ if the total degree $d = \deg a + \deg b$ does not overflow, then, unlike lexicographical order, the entire product can be computed without overflow. Thus we do not need to use up any bits to detect overflow for multiplication or division.

3 Maple Kernel Operations.

The new representation has allowed us to write many high performance algorithms for the Maple kernel. In the old data structure, most operations are O(nt), where n is the number of variables and t is the number of terms. Maple must examine the entire "sum-of-products" structure because its contents are unknown. In the new data structure, we can often avoid doing expensive operations on all of the terms, or we can do them much more efficiently. In Table 1 we measure the speedup on a polynomial with one million terms in three variables, constructed as f := expand(mul(randpoly(i, degree = 100, dense), i = [x, y, z])): The cost for evaluation is added to the other commands if you are using Maple interactively. Note, none of these operations in either Maple is parallelized.

command	description	Maple 16	new dag	speedup	notes
f;	evaluation	$0.162 \; \mathrm{s}$	$0.000 \; \mathrm{s}$	$\rightarrow O(n)$	evaluate the variables
coeff(f, x, 20)	coefficient of x^{20}	2.140 s	$0.005 \; \mathrm{s}$	420x	binary search for univariate f
coeffs(f,x)	extract all coefficients in x	$0.979 \ { m s}$	0.119 s	8x	reorder exponents and radix sort
frontend(g,[f])	subs functions for variables	$3.730 \ s$	$0.000 \; \mathrm{s}$	$\rightarrow O(n)$	looks at variables only
degree(f,x)	degree in x	$0.073 \ { m s}$	$0.003 \; \mathrm{s}$	24x	stop early using monomial degree
degree(f)	total degree in all variables	0.175 s	$0.000 \; \mathrm{s}$	$\rightarrow O(1)$	first term in polynomial
diff(f,x)	differentiate wrt x	$0.956 \ { m s}$	$0.031 \; \mathrm{s}$	30x	terms remain sorted
eval(f, x = 6)	compute $f(6, y, z)$	$3.760 { m \ s}$	$0.175 \; s$	21x	use Horner form recursively
expand(2xf)	multiply by a term	1.190 s	$0.066 \; \mathrm{s}$	18x	terms remain sorted
$has(f, x^{101})$	search for subexpression	$0.040 \ s$	$0.002 \ s$	20x	$O(n)$ for names, $O(\log t)$ for terms
indets(f)	set of indeterminates	$0.060 \; \mathrm{s}$	$0.000 \; \mathrm{s}$	$\rightarrow O(1)$	first word in dag
lcoeff(f,x)	leading coefficient in x	$0.058 \; \mathrm{s}$	$0.005 \; \mathrm{s}$	11x	stop early using monomial degree
op(f)	extract terms of f	$0.634 \ { m s}$	$2.420 \ s$	0.26x	has to construct old structure
subs(x = y, f)	replace variable	$1.160 { m \ s}$	$0.076 \; \mathrm{s}$	15x	combine exponents, sort, merge
taylor(f, x, 50)	Taylor series to $O(x^{50})$	$0.668 \; \mathrm{s}$	$0.055 \; \mathrm{s}$	12x	get coefficients in one pass
type(f, polynom)	type check	$0.029 \ s$	$0.000 \; \mathrm{s}$	$\rightarrow O(n)$	type check the variables

Table 1: Improvements for Maple kernel operations.

To achieve these gains, we employ a bit-level programming style [17] to avoid branches and loops. For example, to compute the degree of a monomial $x^3y^5z^7$ in $\{x,z\}$, we would mask the exponents for x and z and sum all of the fields using a parallel-prefix algorithm, which is $O(\log n)$. This is illustrated below, for a 32-bit monomial.

monomial $x^3y^5z^7$	00001111	00000011	00000101	00000111
mask for $\{x, z\}$	00000000	11111111	00000000	111111111
sum fields of	00000000	00000011	00000000	00000111

In some algorithms we need to sort the terms of the polynomial. We sort by treating the monomials as unsigned 64-bit integers and sorting them using American flag sort (see [12]). This is an in-place radix sort which is very fast. However, in the graded ordering, many operations do not need sorting. For example, consider our polynomial $f = 9xy^3z - 4y^3z^2 - 6xy^2z - 8x^3 - 5$. If we differentiate f with respect to x we obtain $f' = 9y^3z + 0 - 6y^2z - 24x^2 + 0$. Notice that the non-zero terms in the derivative are sorted in the graded ordering. In fact, we can compute the derivative in O(n+t) instead of O(nt).

The coeffs(f,x), eval(f,x=6) and taylor(f,x,n) commands all need the coefficients of f in x. Suppose f is a polynomial in w, x, y. For each monomial $w^i x^j y^k$ in f, encoded as dijk where d = i + j + k is its degree, using a constant number of masks and bit operations (7 are sufficient), we move j, the degree of x to the front to obtain the jdik. Next we sort the terms of f on the new monomial encodings jdik. This groups the terms of f in x^n together, and for each group, sorts them in graded lex ordering in w and z so that the coefficient in x^n when extracted is already sorted.

The biggest improvement we have seen for a Maple library command is the collect command. It is used to write a polynomial in recursive form. For example, if $f = xy^3 + x^2y - x^2z + xyz - 2$, the command collect(f,x) writes f as $(y-z)x^2 + (y^3 + yz)x - 2$. The Maple code for the collect command uses the series(f,x,3); command to implement this. Since the series command is 8x faster in our new Maple, we were not expecting collect to be 6.616/0.123 = 54 times faster. Here is a profile showing that most of the time in Maple 16 was not in the series command, but in the frontend and indets commands.

			Maple 16		New	Maple
function	depth	calls	time	time%	time	time%
frontend	1	1	3.932	59.43	0.000	0.00
indets	1	2	1.522	23.00	0.000	0.00
series	1	1	0.919	13.89	0.109	88.62
collect/recursive	1	1	0.160	2.42	0.010	8.13
collect/series	1	1	0.083	1.25	0.004	3.25
collect	1	1	0.000	0.00	0.000	0.00
total:	6	7	6.616	100.00	0.123	100.00

Table 2: Profile for executing collect(f,x) in Maple 16 and our new Maple.

In our new Maple, the cost of frontend and indets are now negligible since they no longer need to descend into the sum-of-products dag. In the new Maple, they only need to look at the variables which costs O(n). Why were frontend and indets so expensive? They need to search the sum-of-products dag to see if there are any indeterminates which are not variables. They are looking for objects like $x^{1/2}$, $\sin(x)$, 2^n , etc. But our polynomial has none; it only has variables x, y and z in it. In order to do this they pick apart each product and each power, e.g., given x^3yz^4 they recursively constructs x^3 and z^4 as new objects before descending them to see x, 3, z, 4.

3.1 Unpacking

The one case where we lose is when we must unpack the POLY dag and convert to the old data structure. The Maple command op(f) constructs a sequence of all terms of f. Other Maple commands which effectively do the same thing, include the common Maple programming idioms

map(g,f) apply the function
$$g$$
 to each term of f , for t in f do...od iterate over the terms of f , extract all subexpressions in f of type t .

Each term, e.g. $8xy^2$ is stored $\boxed{\text{SUM}} \uparrow P \mid 8$ where P is the monomial stored as $\boxed{\text{PROD}} \mid x \mid 1 \mid y \mid 2$. Thus the new Maple must build a SUM and a PROD for each term in f whereas the old Maple only builds the SUM as the PROD already exists. Theoretically the new Maple is O(nt) compared with O(t) for the old Maple. We have tried to improve the speed of unpacking by creating the PROD objects already simplified. Nevertheless, the slowdown for op(f) is a factor of 4.

For indets(f,t) we can avoid unpacking in most cases by detecting types that do not appear in POLY. The table below shows, for different types, how many calls are made to test for type t by indets(f,t) when all Maple library tests are run. We do not unpack the terms of f for the top 10 cases below.

type t	number	type t	number
name	11937973	{rtable, table}	1509366
nonreal	7081486	specfunc(anything,RootOf)	1429737
float	6930777	radical	1101539
function	6678146	indexed	1089504
Or(RootOf,radical)	1863699	(~ (1047368
{name, function}	1861368	Or('+','*','^')	828257

3.2 Repacking

A number of the Maple kernel operations require us to repack monomials. For example, when subtracting $x^2 - y^2 - z^2$ from $x^2 + y^2 + z^2$, the result $2y^2 + 2z^2$ has at least one less variable which in our POLY data structure means that we must repack the monomial encodings of y^2 and z^2 in the result to drop the x^0 exponents. Here we given the details of what is required for two Maple kernel operations.

We consider the coeff(f,x,i) operation which extracts the coefficient x^i in f. If f is multivariate, the coefficient will have at least one fewer variables, thus must be repacked. For example, consider

$$f(x, y, z) = 9xy^3z - 4y^3z^2 - 6xy^2z - 8x^3 - 5$$

where the terms are sorted in graded lex order with x > y > z. To extract $9xz - 4z^2$, the coefficient of y^3 in f, notice that the terms of the coefficient remain sorted in graded lex order with x > z so no resorting is required. To repack a monomial $x^iy^3z^k$ of total degree d = i + 3 + k, the bit operations we need are

We can do step 1 in O(1) bit operations and one subtraction. If f has n variables step 2 must, in general, move the bits of n-1 blocks to the left. Can we do this faster than O(n) bit operations? The answer is yes. We use the compress operation in [17]. It does $O(\log_2 W)$ bit operations where W is the

number of bits in the machine word. So for a 64-bit word this is O(6). Not counting precomputation of the needed masks, the number of bit operations that our C code does for step 2 is 24 per monomial.

We remark that this operation, named PEXT for parallel (bits) extract, is proposed by Intel for it's microarchitecture code named "Haswell" as one of the new bit operations. See section 7-20 of [11]. There are actually two instructions, which inverses of each other. The other one is named PDEP for parallel deposit. The parallel design for these operations was originally proposed by Hilewitz and Lee in [10].

Consider the problem of multiplying two polynomials $f(x,z) \times g(y,z)$ where both polynomials are encoded in our POLY representation. We must first merge the variables to form the sequence x,y,z and hence determine that the number of variables n in the product is 3. Next we compute $d = \deg f + \deg g$ by extracting the total degree of f and g using O(1) bit operations. Knowing n and d we can decide whether we can multiply $f \times g$ in the POLY representation. If we can, we must repack f and g then multiply. If we cannot, the multiplication falls back to using our external library which will uses multiple words to encode exponent vectors. To repack f and g we go through each monomial. We do the following to repack x^iz^k of total degree d = i + k as $x^iy^0z^k$.

Currently for both the compress and expand steps we move bits for each variable one at a time using masks. This means our software costs O(n) per monomial. One could accomplish this operation using two calls to the compress function at a cost of 48 bit operations per monomial plus precomputation time.

4 Benchmarks

What impact on Maple's performance does the new POLY dag have for high level computations? And since the new POLY dag reduces the sequential overhead of computing with polynomials in Maple, how does this improve parallel speedup? Do we see any parallel speedup for high level operations? We consider two problems; computing determinants of matrices of polynomials and factoring polynomials.

4.1 A determinant benchmark.

Our first high level benchmark computes the determinant of the $n \times n$ symmetric Toeplitz matrix A for $6 \le n \le 11$. This is a matrix in n variables x_1, \ldots, x_n with x_i appearing along the i^{th} diagonal and i^{th} subdiagonal. We implemented the Bareiss algorithm [2] in Maple and Magma (see Appendix for code) to compute $\det(A)$. At the k^{th} elimination step, ignoring pivoting, the Bareiss algorithm computes

$$A_{i,j} := \frac{A_{k,k}A_{i,j} - A_{i,k}A_{k,j}}{A_{k-1,k-1}} \text{ for } i = k+1,\dots,n \text{ and } j = k+1,\dots,n$$
 (1)

where the division is exact. At the end of the algorithm $A_{n,n} = \pm \det(A)$. Thus the Bariess algorithm does a sequence of $O(n^3)$ polynomial multiplications and divisions which grow in size, the largest of which occurs at the last step when k = n - 1.

In Maple 16, the larger multiplications and divisions are done by our external library. This includes our software for parallel polynomial multiplication and parallel polynomial division from [15, 16]. Polynomials are converted from the old sum-of-products representation into our new POLY dag, and back. We observed that for very sparse products, for example $(x + x^2 + ... + x^n) \times (y + y^2 + ... y^n)$ whose product has n^2 terms, up to 90% of the time is spent converting the POLY dag for the product to the sum-of-products dag, and simplifying it. In our new Maple where the POLY dag is the default; the same library is used but there are now no conversions.

			Maple 13	Maple 14		Maple 16		new POLY dag		Magma 2.17
n	# det	$\#\mathrm{num}$	1 core	1 core	4 cores	1 core	4 cores	1 core	4 cores	1 core
6	120	575	0.015	0.010	0.010	0.008	0.009	0.002	0.002	0.000 s
7	427	3277	0.105	0.030	0.030	0.030	0.030	0.006	0.006	$0.020 \; { m s}$
8	1628	21016	1.123	0.180	0.180	0.181	0.169	0.050	0.040	$0.200 \; { m s}$
9	6090	128530	19.176	1.330	1.330	1.450	1.290	0.505	0.329	$2.870 \ s$
10	23797	813638	445.611	18.100	13.800	14.830	12.240	6.000	3.420	77.020 s
11	90296	5060172	_	217.020	145.800	151.200	94.340	88.430	34.140	2098.790 s

Table 3: timings (real times in seconds) for determinants using the Bareiss algorithm.

In Table 3 above column #det is the number of terms in the determinant, which has total degree n. Column #num is the number of terms in $A_{n-1,n-1}A_{n,n} - A_{n,n-1}A_{n-1,n}$ which has degree 2n-2 and is much larger than $\det(A)$. We used a quad core Intel Core i5 CPU @ 2.66 GHz running 64-bit Mac OS X. Timings are real times in seconds, not cpu times. On 4 cores, we achieve a factor of 3 to 4 speedup over Maple 16, which is huge. These gains are entirely from reducing the overhead of Maple data structures; there is no change to the polynomial arithmetic over Maple 16. The reduction of overhead increases parallel speedup to 2.59x, from 1.6x in Maple 16.

Maple and Magma do not use the Bareiss algorithm to compute these determinants. They use the method of minor expansion as presented by Gentleman and Johnson in [6]. Recall that given an n by n matrix A

$$\det(A) = \sum_{i=1}^{n} (-1)^{n+1} A_{i,1} \det(M(1,i))$$
(2)

where the M(1,i) is n-1 by n-1 matrix obtained from A by deleting column 1 and row i. If one applies this identity naively, one will recompute determinants of sub-matrices. To avoid recomputation, Gentleman and Johnson compute determinants of the sub-matrices bottom up, that is of size 1×1 then all 2×2 then all 3×3 , etc. This is still exponential in n; it computes $\binom{n}{k}$ determinants of sub-matrices of size k by k for a total of $\sum_{k=1}^{n} \binom{n}{k} = 2^n - 1$ determinants.

For our Toeplitz matrices, the polynomial multiplications in (2) are all of the form variable \times polynomial. For example, to multiply $f = 9xy^3z - 4y^3z^2 - 6xy^2z - 8x^3 - 5$ by y, we add the monomial representation for y, namely $1010 = 2^{48} + 2^{16}$ to each monomial in f, namely the integer encodings of 5131, 5032, 4121, 3300, 0000. Notice that result will already be sorted in the graded ordering. The polynomial additions and subtractions in (2) are also done in linear time by a simple merge. The improvement shown in Table 4 below is huge. It surprised us.

n	#det	Maple 16	new POLY dag	Magma 2.17
6	120	0.002	0.002	0.001
7	427	0.010	0.004	0.003
8	1628	0.049	0.013	0.019
9	6090	0.305	0.047	0.116
10	23797	1.991	0.252	0.77
11	90296	19.37	1.322	6.21
12	350726	274.99	6.737	44.50
13	1338076	2024.37	39.819	337.77

Table 4: timings (real times in seconds) for determinants using minor expansion.

4.2 A factorization benchmark.

In our second benchmark we see a large gain in performance on polynomial factorization. To provide some perspective, we include timings for Magma [3], Singular [8], Mathematica, and Trip [4], a computer algebra system for celestial mechanics.

We report two times for Trip. The (RS) time is for Trip's optimized recursive sparse polynomial data structure POLYV. The (RD) time is the optimized recursive dense data structure POLPV. Both use multiprecision rational coefficients and Trip's parallel routines [5].

We used an Intel Core i5 750 @ 2.66GHz and an Intel Core i7 920 @ 2.66GHz which had identical times in Maple 16. These are 64-bit quad core cpus. All of the times in Table 5 are real times, not cpu times, in seconds. Both timings reported for Trip are for 4 cores.

	Maple 13	Map	ole 16	new PC	DLY dag	Magma	Singular	Mathem	Trip	1.2
		1 core	4 cores	1 core	4 cores	2.17-1	3-1-4	atica 7.0	(RS)	(RD)
multiply										
$p_1 := f_1(f_1 + 1)$	1.60	0.053	0.029	0.042	0.017	0.30	0.57	4.79	0.010	0.008
$p_2 := f_2(f_2 + 1)$	1.55	0.054	0.028	0.042	0.016	0.30	0.58	5.06	0.018	0.016
$p_3 := f_3(f_3 + 1)$	26.76	0.422	0.167	0.398	0.137	4.09	6.77	50.36	0.088	0.073
$p_4 := f_4(f_4 + 1)$	95.97	1.810	0.632	1.730	0.508	13.25	30.99	273.01	0.433	0.336
divide										
$q_1 := p_1/f_1$	1.53	0.053	0.026	0.042	0.016	0.36	0.40	6.09	0.200	0.122
$q_2 := p_2/f_2$	1.53	0.053	0.026	0.042	0.018	0.36	0.39	6.53	0.170	0.144
$q_3 := p_3/f_3$	24.74	0.440	0.162	0.402	0.135	4.31	3.64	46.39	1.676	0.950
$q_4 := p_4/f_4$	93.42	1.880	0.662	1.760	0.560	20.23	14.96	242.87	7.292	4.277
factor										
$p_1 \ 12341 \ \text{terms}$	31.10	2.58	2.46	1.06	0.93	6.15	2.01	11.82		
p_2 12341 terms	296.32	2.86	2.74	1.18	1.06	6.81	2.10	64.31		
p_3 38711 terms	391.44	15.19	13.00	8.22	6.13	117.53	12.48	164.50		
$p_4 \ 135751 \ \text{terms}$	2953.54	53.52	44.84	26.43	16.17	332.86	61.85	655.49		

$$f_1 = (1 + x + y + z)^{20} + 1$$
 $f_2 = (1 + x^2 + y^2 + z^2)^{20} + 1$ $f_3 = (1 + x + y + z)^{30} + 1$ $f_4 = (1 + x + y + z + t)^{20} + 1$ 1771 terms 5456 terms 10626 terms

Table 5: timings (real times in seconds) for polynomial multiplication, division and factorization. Maple timings are for executing the commands expand(f1*(f1+1)), divide(p1,f1,'q1') and factor(p1).

There are some anomalies in Table 5. Maple's timings for division on 1 core and 4 cores are very close to those for multiplication. However Singular's division timings for p_3/f_3 and p_4/f_4 are more than twice as fast as the time for multiplication. This is because Singular uses a distributed data structure to represent polynomials. It multiplies in this distributed representation but for division, switches to using a recursive representation. On the other hand, Trip's timings for division are much slower than for multiplication. This is partly because division in Trip 1.2 has not been parallelized.

In comparing the timings for factoring p_1 and p_2 we see that factoring p_2 is much slower in Maple 13 and Mathematica but this is not the case for Maple 16, Magma and Singular. This is because Maple 16, Magma and Singular are using a substitution $p_2(x^2 = u, y^2 = v, z^2 = w)$ to reduce the degree of the input polynomial before factoring it. This halves the number of Hensel lifting steps in each variable. We note that Singular timings for factorization have improved from version 3-1-0 to 3-1-4 by a factor of 6. Timings for version 3-1-0 for the four factorizations were 12.28, 23.67, 97.10, 404.86 seconds. The factorization code was changed to use a recursive representation for polynomials by Michael Lee.

The first improvement (compare Maple 13 and Maple 16) is due to our improvements to polynomial multiplication and division in [14, 15, 16] which we reported at ISSAC 2010 in [13]. The speedup for factorization is due to the speedup in polynomial multiplication and division. This is because most of the time in multivariate factorization is spent in "Hensel lifting" which consists of many polynomial multiplications and some exact divisions. We note that Maple's factorization code has not changed since 1984. However, there is little parallel speedup. We achieve significant additional speedup (compare Maple 16 with the new POLY dag) with the POLY dag used by default. For factoring p_4 we obtained a sequential improvement of a factor of $53.52/26.43 = 2.02 \times$ and a parallel improvement of a factor of $44.84/16.17 = 2.77 \times$. Parallel speedup for factoring p_4 improved from $53.52/44.84 = 1.19 \times$ to $26.43/16.17 = 1.63 \times$ in our new Maple.

A closer examination of the timings shows that parallel speedup for the multiplication $p_4 \times (p_4+1)$, which is a factor of $1.810/0.632 = 2.76 \times$ is still quite poor even though our parallel C library for multiplication is 4 times faster on the actual multiplication. Why is this? There are two reasons. One is that on the Core i5, if one uses one core only, that core will run in turbo boost mode which on our Core i5 is $\leq 3.20 \text{Ghz}/2.66 \text{Ghz} = 1.2 \times$ faster. The other reason is the sequential overhead in the integration of our parallel multiplication and division software. For a polynomial multiplication $c := a \times b$, Maple 16 first converts the input polynomials a and b from the sum-of-products data structure to our POLY data structure, then multiplies them using our external parallel C library, which does achieve a factor of 4 speedup on 4 cores, then converts the product c back to Maple's sum-of-products data structure. There is additional sequential overhead required to determine how many words are required to pack the monomials. Maple must compute the union of the sets of variables in a and b and the total degree of a and b in those variables. This involves many passes through the sum-of-products data structures for a, b and c. This overhead is largely eliminated in the new Maple. Adjusting for the turbo boost the parallel speedup in the new Maple for 4 cores is $\frac{1.73}{0.508} \times \frac{3.20}{2.66} = 4.09 \times$.

To see where the improvements in the factorization have come from we have profiled the main parts

To see where the improvements in the factorization have come from we have profiled the main parts of the factorization code. The profile (see Table 6) shows the %age of the time in the main parts of the factorization algorithm for Maple 16 and our new Maple. The data under *improved coeftayl* includes a further algorithmic improvement. The data shows we have eliminated 0.599 - 0.377 = 0.222s of overhead from the polynomial multiplications (see row expand) or 37%. The biggest speedup is division (see row divide). This is because the divisions are mostly trial divisions which fail quickly. In such cases almost all the time is in conversion which is wasted.

	Maple 16		New	Maple	improved coeftayl		
function	time	${\rm time}\%$	time	${\rm time}\%$	time	${\rm time}\%$	
coeftayl	1.086s	41.06	0.310s	28.21	0.095s	12.03	
expand	0.506s	19.13	0.263s	23.93	0.255s	32.28	
diophant	0.424s	16.03	0.403s	34.94	0.299s	37.85	
divide	0.256s	9.68	0.034s	3.09	0.035s	4.43	
factor	0.201s	7.60	0.011s	1.00	0.010s	1.27	
factor/hensel	0.127s	4.80	0.064s	5.82	0.063s	7.97	
factor/unifactor	0.045s	1.70	0.033s	3.00	0.033s	4.18	
total:	2.645s	100.00%	1.099s	100.00%	0.790s	100.00%	

Table 6: profile for factor(p1); (1 core).

The biggest absolute gain is for the routine coeftayl(f,x-a,k) which computes the coefficient of f in $(x-a)^k$. This computation is not done by expanding f as a Taylor series about x=a but rather by using the formula g(x=a)/k! where $g=\frac{\mathrm{d}f}{\mathrm{d}^k x}$, the k'th derivative of f. Referring back to Table 1, we can see

that the speedup is due to the improvement of differentiation and polynomial evaluation. We also tried the following formula to compute the coefficient: $\sum_{i=k}^{\deg_x f} \operatorname{coeff}(f, x^i) a^i \binom{i}{k}$. We can see that this is $3 \times f$ faster again (see improved coeftayl). The total real time is reduced from 2.59s to 1.07s to 0.790s.

5 Conclusion

Maple, Mathematica, Magma and Singular all use a distributed representation for multivariate polynomials. Maple's sum-of-products data structure and Singular's linked list data structure are illustrated in Figures 3 and 4 below. Mathematica's data structure is similar to Maple's and Magma's data structure is similar to Singular's. These data structures, which were designed in the 1980s when memory access was constant time, will not yield high-performance on todays computers because memory access is not sequential.

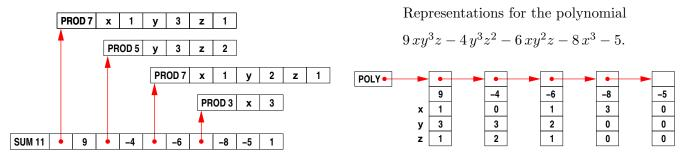


Figure 3: Maple's sum-of-products representation.

Figure 4: Singular's linked list representation.

One way to speed up polynomial multiplication, division, or factorization would be to convert the input to a more suitable data structure, compute the result, then convert back. This is what we did for in [13] for Maple 14 for polynomial multiplication and division. Singular 3-1-4 does this for polynomial division and factorization. It switches to using a recursive representation for division and factorization. However, the conversion overhead will limit parallel speedup. Ahmdah's law states that if the sequential proportion of a task is S then parallel speedup on N cores is limited to

$$speedup \leq \frac{1}{S + (1 - S)/N}.$$

When S is large (30% or more say), then in order to get good parallel speedup we have to also speed up the sequential part of the problem.

What we have done in this work for Maple is to make our POLY data structure the default data structure in Maple. The POLY data structure is used when all monomials in a polynomial can be packed into a single word. This enabled us to eliminate conversion overhead in multiplication and division. The data in Table 5 shows improved parallel speedup for polynomial multiplication and division. We also implemented highly efficient algorithms for many Maple kernel operations for POLY. The data in Table 4 shows a speedup of a factor of 50 over Maple 16 for a routine polynomial determinant computation. The data in Table 5 shows speedups of factors of between 2 and 3 for large multivariate polynomial factorizations which is a huge gain. Although not reported here, we also find speedups of a factor of 2 for large multivariate polynomial gcd computations.

The cost incurred is mainly in code complexity. We must manage two data structures for polynomials, one where the coefficients are integers and the monomials can be packed into a single machine word, and one, Maple's sum-of-products data structure, which does not have these restrictions. A substantial programming effort was required to support the new data structure in the Maple kernel. The gains suggest this is worthwhile.

In closing, the reader may have wondered why we only use one word of memory to encode monomials, and not two or more? If we used two words, we could encode polynomials in twice as many variables or of much higher degree, and cover almost all applications. However, allowing for more than one word greatly increases the amount of code that must be written. We would like to see how far 64-bits takes us before considering such an extension. Another desirable extension is to allow the coefficients in the POLY dag to be fractions or floating point numbers as well as integers.

References

- [1] O. Bachmann and H. Schönemann. Monomial representations for Grobner bases computations. *Proceedings of ISSAC '98*, pp. 309–316, 1998.
- [2] E. Bariess, 1968. Sylvester's Identity and Multistep Integer-Preserving Gaussian Elimination. *Mathematics of computation* **22** (102): 565–578.
- [3] Bosma, W., Cannon, J., Playoust, C., 1997. The Magma Algebra System I: The User Language. *J. Symb. Cmpt.* **24**(3-4), 235–265. See also http://magma.maths.usyd.edu.au/magma
- [4] Gastineau, M., Laskar, J., 2006. Development of TRIP: Fast Sparse Multivariate Polynomial Multiplication Using Burst Tries. *Proceedings of ICCS 2006*, Springer LNCS **3992**, pp. 446–453.
- [5] Gastineau, M., 2010. Parallel operations of sparse polynomials on multicores I. Multiplication and Poisson bracket. Proceedings of PASCO '2010, ACM Press, pp. 44–52, 2010.
- [6] Gentleman, W.M., Johnson, S.C. Analysis of Algorithms, A Case Study: Determinants of Matrices with Polynomial Entries. *ACM Trans. on Math. Soft.*, **2**(3), pp. 232–241, September 1976.
- [7] Granlund, T., 2008. The GNU Multiple Precision Arithmetic Library, version 4.2.2. http://www.gmplib.org/
- [8] Greuel, G.-M., Pfister, G., Schönemann, H., 2005. Singular 3.0: A Computer Algebra System for Polynomial Computations. Centre for Computer Algebra, University of Kaiserslautern. http://www.singular.uni-kl.de
- [9] Hall, A.D. Jr., The ALTRAN System for Rational Function Manipulation A Survey. *Communications of the ACM*, **14**, 517–521, ACM Press, 1971.
- [10] Hilewitz, Y., Lee, R.B., 2006. Fast Bit Compression and Expansion with Parallel Extract and Parallel Deposit Instructions. *Proceedings of ASAP '06*, IEEE, pp. 65–72, 2006.
- [11] Intel Corporation. Advanced Vector Extensions Programming Reference. June 2011. http://software.intel.com/sites/default/files/m/8/a/1/8/4/36945-319433-011.pdf
- [12] Peter M. McIlroy, Keith Bostic, and M. Douglas McIlroy. Engineering Radix Sort, Computing Systems, 6(1): 5–27, 1993.
- [13] Monagan, M., Pearce, R., 2010. Sparse Polynomial Multiplication and Division in Maple 14. Communications in Computer Algebra, 44:4, 205–209, December 2010.
- [14] Monagan, M., Pearce, R., 2011. Sparse Polynomial Division using Heaps. J. Symb. Cmpt. 46(7):807–822, 2011.
- [15] M. Monagan, R. Pearce., 2009. Parallel Sparse Polynomial Multiplication Using Heaps. Proceedings of of ISSAC 2009, ACM Press, pp. 295–315.
- [16] M. Monagan, R. Pearce., 2010. Parallel Sparse Polynomial Division Using Heaps. Proc. of PASCO 2010, ACM Press, pp. 105–111.
- [17] Warren, Henry S. Hacker's Delight. Addison-Wesley, 2003.

Appendix

Maple code (no pivoting) for the Bareiss algorithm.

```
ffge := proc(A,n) local d,i,j,k,t;
     d := 1;
     for k to n-1 do
         for i from k+1 to n do
             for j from k+1 to n do
                 t := expand(A[k,k]*A[i,j]-A[i,k]*A[k,j]);
                 divide(t, d, evaln(A[i,j]));
             od;
             A[i,k] := 0;
         od;
         d := A[k,k];
     od:
     A[n,n];
  end;
  n := 8;
  T := linalg[toeplitz]([seq(x[i],i=1..n)]);
  A := array(1..n, 1..n):
  for i to n do for j to n do A[i,j] := T[i,j] od od:
  det := CodeTools[Usage]( ffge(A,n) ):
Magma code for the Bareiss algorithm.
  Z := IntegerRing();
  P < x, y, z, u, v, w, p, q, r, s, t, a > := PolynomialRing(Z, 12);
  X := [x,y,z,u,v,w,p,q,r,s,t,a];
  n := 8;
  A := Matrix(P,n,n,[0 : i in [1..n^2]]);
  for i in [1..n] do
      for j in [1..n] do
          A[i,j] := X[AbsoluteValue(j-i)+1];
      end for:
  end for;
  d := 1;
  time for k in [1..n-1] do
           for i in [k+1..n] do
              for j in [k+1..n] do
                   t := A[k,k]*A[i,j]-A[i,k]*A[k,j];
                   A[i,j] := ExactQuotient(t,d);
              end for;
           end for;
           d := A[k,k];
       end for;
  det := A[n,n];
```